New Jersey New Jersey Innovation Institute An NJIT Corporation

Breakout Session 1B Medical Neighborhoods for Specialists Dan Fabius, DO, FACP

For CE Credits: Sign In at Registration Fill Out the Survey Within 2 Business Days: https://www.surveymonkey.com/r/XDW9H8X

N E

CE Credit Disclosure

The sponsoring organization, speakers and those involved in the planning of this activity have disclosed they do not have any relevant financial interest or relationship with any manufacturer of commercial products or services discussed in this education activity.

Accredited status does not imply endorsement by HRET, the American Nurses Credentialing Center's COA or the New Jersey State Nurses Association of any commercial products or services in conjunction with an activity.



The value of value based care: Specialist perspective

DAN FABIUS

CONTINUUM HEALTH ALLIANCE

3/15/18

Overview

Define Value

Change to Value is driven by CMS

Outcome/quality must be better

\$ to the primary / referring provider

\$ to specialist

What is value based care?

Simple concept

Hard to change

Value	Quality = Cost
Increase	Value
Reduce	Cost
Improve	Quality and outcomes
Must	Maintain status quo

Why? The Theory

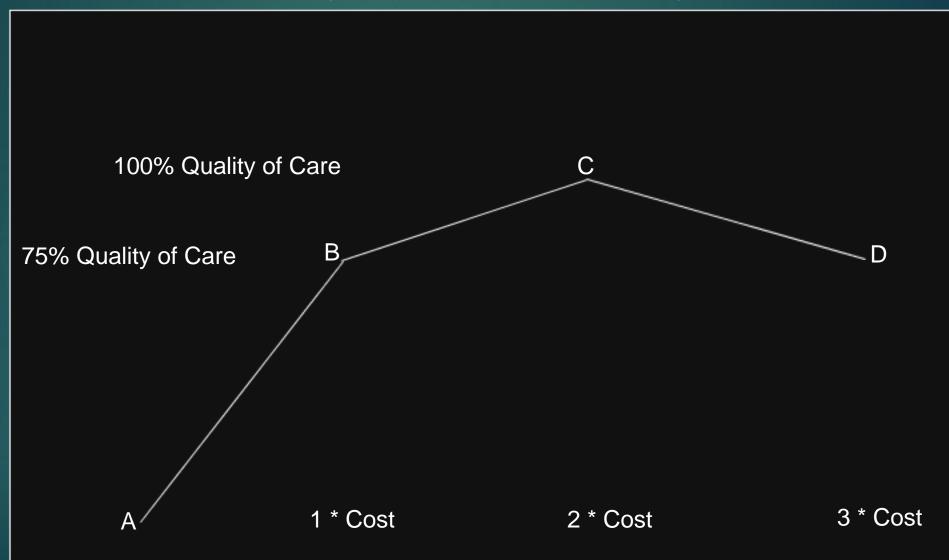


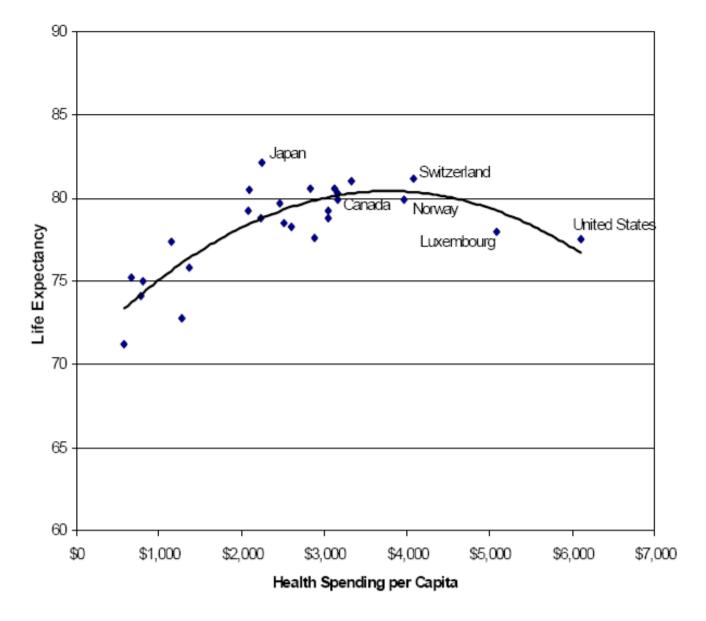
Figure 24. Health Spending per Capita and Life Expectancy, 2004

Old news

under

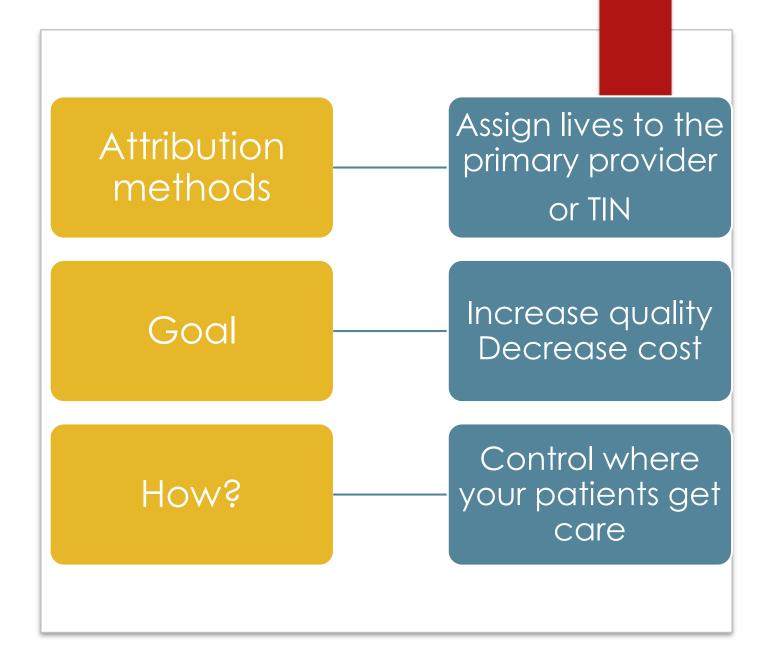
VS.

over



Source: OECD Health Data 2006 (October 2006).

Referring provider's perspective



Dollars to the referring provider Patient benefits

► ACO payments Quality reward programs Shared savings ► Baseline – self vs. fixed ▶ Peer Risk contracts Back to the 90's

How doe this chan the specialist world?



er will align with te value

- indirect VBC

n direct payments

Financial Results Orthopedic Group (*Horizon Health Care Patients Only*)

4/2012 – 6/2015 Surgeries	TKR (168)	THR (105)	TOTAL
Average Budget for Total EOC	\$21,365 (now 19K –Primary Only)	\$22,580 (now 23k with revisions)	
Under Budget	143 (85.2%)	91 (86.7%)	234 of 273 (85.7%)
Total Savings In Comparison to 2011 Averages	\$ 720,706	\$ 637,806	\$ 1,358,512
Average Actual Spend (30 days preop-90 days postop)	\$ 19,597 per pt \$16,745 last 24 months	\$ 18,975 per pt \$14,751 last 24 months (w/o revis)	

Questions – 20 mins

ab ovo usque ad mala